

Versatile Master Clock - ideal for clock systems of small or medium size

EuroTime Center ETC

The EuroTime Center ETC operates as a conventional clock system with impulse controlled slave clocks as well as modern, self-setting MOBALine installations. Easy and intuitive operation control due to ETC's intelligible user interface. ETC's power relays control light,

heating, signaling-bells and other devices by weekly periodic and/ or date related programs.

Absolute precision of ETC's internal clocks can be achieved by synchronization to an external time reference such as DCF 77 or GPS.



ETC – the modular concept for versatile economic time distribution systems with intelligible programming and system supervision

EuroTime Center ETC are master synchronization is carried out board (without additional module clocks for small to medium size by means of DCF or GPS time support) and ETC 12/14/24 clock systems for the control of code receivers. The conception in a universal combined case conventional impulse slave clocks of the model line EuroTime Cenfor wall and DIN bar mounting. as well as self-setting MOBALine ter ETC includes three execudigital and analog clocks, intertions in two different designs: faces and programmable switch- ETC 12/14/24 R for 19" rack ing and signaling circuits with mounting (2 HU) for direct instalrelay switch-over contacts. The lation in a 19" switching cup-

The different executions can be seen at the following diagrams.

Programming by means of the and they are freely allocatable keyboard

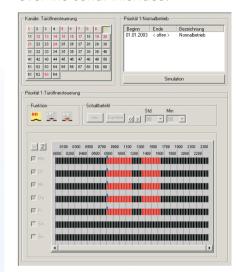
The master clocks of the model line ETC are equipped with versatile programming possibilities. The most frequent week programs (99 different programs are possible) can be combined with 64 different channel programs

to the max. 64 channels (with MOBALine operation). Even the most complex systems and time sequences can thus be realized.



Programming with PC

As an option the program "Switch Editor" is available. With this program complicated switching and signaling programs can be realized in a clear way in the familiar Windows-surroundings and then downloaded in the master clock over the serial interface.



Relay switching unit

Control and operation module RSC for up to four switching circuits, with visual LED monitor display, manual switching ON, OFF or AUTO (controlled from ETC or channel relay) of the switching circuits.






RSC Dimensions:

H 145 x W 202 x D 45 mm



RSC R

Dimensions: H 44 x W 483 x D 80 mm (1 HU, 84 WU)




ETC 12/14/24 R

For 19" rack mounting (2 HU) for direct mounting in a 19" cabinet (without additional module support)

Impulse or self-setting

MOBALine slave clocks



ETC 12/14/24

Universal combined case for wall and DIN bar mounting



Technical data	ETC 12/12 R	ETC 14/14 R	ETC 24/24 F
Slave clock lines	1	1	2
Slave clock lines, configurable as 1 minute-, 1/2 minute-, 1/5 minute-, 1/8 minute, 1 second-impulse, combined DCF impulse line and DCF active time code.	~	~	V
Each slave clock line configurable separately as impulse- or MOBALine-output.		V	~
Impulse output voltage, alternating polarity MOBALine output voltage, approx.	24 V	24 V 17 V AC	24 V 17 V AC
Output current, impulse line, sum of all slave clock lines Maximal number of slave clocks (at 6 mA load per clock)	500 mA 80	700 mA 110	1000 mA 160
Output current, MOBALine, sum of all slave clock lines Maximal number of slave clocks (at 6 mA load per clock)		500 mA 80	700 mAeff 110
Adjustable minimal- and maximal-current-limit (Alarm, if current exceeds, respectively drops below the set limit)			V
Line outputs overload and short-circuit protected. Automatic adjustment of the slave clocks after recovering from an overload, short-circuit or power failure	✓	~	V
Switching circuits	2	4	4
Switch-over contacts 230 VAC / 10 A	V	✓	V
64 external switching circuits on MOBALine Channel Relays (option)		V	V
Inputs with logical and/or combination for allocation to one channel per input (for example to connect twilight sensors)			3
Weekly periodic and/or date dependent switching programs	V	V	V
Switching commands are activated on the minute Short-time activations (signaling functions) are adjustable within 1 to 99 sec.)	✓	~	V
Capacity: 1000 commands, consisting of time, function and day(s) of week	V	✓	V
Editing switching programs on the keyboard	V	V	V
Editing switching programs on a PC software "Switch Editor" required (opt). Program download over serial interface (front panel connector)	✓	~	V
DCF 77 - time code output (current loop passive)	V	V	V
Serial time code output (RS 232, RS 422, once a sec.) Telegram formats: IF 482, DIEM, SINEC, H7001, BUS 485 (only RS 422)		~	V
Operating control			
Alphanumeric display with 4 lines and backlight. Numeric keyboard. User friendly menu guidance. Language English, German, French, or Russian selectable	v	~	V
Calculation of the local time according to the time zone			
Automatic, pre-programmed daylight saving time change	V	V	V
80 pre-defined time zone entries	V	V	V
20 entries freely programmable on a PC for download into the master clock Any time zone entry can be allocated to each input and output separately.	V	V	V
(For example local time and UTC on different slave clock lines) 20 local times on MOBALine (according to allocatable time zone entries) with individually		V	V
pre-programmed daylight saving time changes			
Internal quartz time base			
Automatic calibration of the quartz time base to an external time reference Accuracy without external time reference: ± 0.1 sec./day	√ at 2025°C	at 2025°C	✓ at 045°C
External time reference	ui 2025 C	ui 2025 C	ur 045 C
Input for DCF 77 and MSF 60 time code receivers (current loop, e.g. DCF 4500, MSF 4500)	V	V	V
Input for GPS time code receiver (current loop, e.g. GPS 4500, GNSS 3000)	~	V	V
RS 422 interface to connect a GPS 3048 time signal receiver (TSIP) IF 482 serial time telegrams	·	V	<i>V</i>
Potential-free make-contact to signalize alarms			V
Dimensions: 19", 2 height units, w x h x d mm	483 × 88 × 80	483 x 88 x 80	483 x 88 x 80
Dimensions: 17, 2 height units, with a till Dimensions: Case for wall and DIN bar mounting, wix hix d mm	202 x 145 x 64	202 x 145 x 64	202 x 145 x 6
Operating temperature, at max. 95% rel. humidity, non condensing	050°C	050°C	050°C
CE conformity: EN 60950, security, protection class I EN 61000-6-3, emissions (home)	✓	~	V
EN 50121-4, emissions (increased requirements for railways)			
Power supply / power consumption	230 VAC ± 10 % 50 Hz max. 20 VA	85250 VAC 50/60 Hz max. 45 VA	85230 VAC 50/60 Hz max. 60 VA
DC-power supply 22 30 V (instead of mains power)	< 600 mA	< 1,5 A	< 2 A
20 porter supply 22 00 + finaleda or mains power	∠ 000 IIIA	V 1,5 A	V